

LUXURY INTERNAL DOORS

DESIGN. DETAIL. DEUREN.

At Deuren, we don't believe in compromise. We are master craftsmen who are experts in design, and everything is made in our UK factory. This means you can rest assured that your dream home will have doors of the finest quality throughout.

Our internal door sets are the most cost effective way to get bespoke luxury internal doors in your home.

You can have your doors in a wide range of woods and finishes, allowing you to match your interior décor and create a statement piece that will last long in the memories of visitors.



DESIGN & DETAIL

We marry intricate design with beautiful craftsmanship to create unique internal door sets that exceed your expectations.

We have over 25 years' experience in crafting exquisite internal doors that help complete the look of your home. Our internal door sets are handcrafted in our UK factory, and we blend modern and traditional techniques to ensure the highest quality finish.

We include a number of premium features to help lift the standard of internal doors, including hidden hinges and magnetic latches, all of which are factory routed for an outstanding finish. Door panels, frames and architraves are made from the same batch of timber (in fact, from the same tree) for a perfect match.

Our doors are completely bespoke, allowing you to choose from a wide range of woods and finishes to create your dream doors that perfectly match your interior. We can provide doors in larger sizes than standard, and in various configurations such as hinged, pocket, double pocket and sliding.



TREM

The Trem collection is a set of classically styled doors with modern twists to cater for all tastes. Comprising of the Trem, Trem V and Trem H, this collection pulls in minimalistic style cues to create a clean cut aesthetic that is perfect for new builds and modern upgrades alike. The Trem H features simple horizontal grains, with the Trem V using vertical lines.



TREM V SATIN WALNUT



TREM RAL 7044



TREM H NATURAL OAK



TREM V BLACK ASH



TREM H TEAK



TREM GLAZED

The Trem Glazed is a stunning addition to the Trem collection and features a wide vertical panel that allows light to travel from one room to another. The glazed panel runs all the way to the floor; adding to the open plan feel of your home. It is ideal for modern homes looking for a more spacious feeling.



TREM GLAZED RAL 3013



TREM GLAZED GREY OAK



TREM GLAZED WALNUT



TREM GLAZED ROSEWOOD



TREM GLAZED WHITE OAK



The Vario 2 is a unique split panel door; mixing vertical and horizontal lines to create a stunning look which caters for all styles of home. Available in a range of woods and finishes to match various interior décors, the Vario 2 offers something different for the design conscious homeowner.



VARIO 2 WHITE OAK



VARIO 2 GREY OAK



VARIO 2 SATIN WALNUT



VARIO 2 ROSEWOOD



VARIO 2 BLACK ASH



The Vario 3 features a bold design of two horizontal panels split by a single vertical panel to reveal an eye catching aesthetic that is sure to impress. Mixing style cues from Trem V and Trem H, the Vario 3 blends together these grains perfectly; offering a modern alternative for any type of home.



VARIO 3 WHITE OAK



VARIO 3 NATURAL OAK



VARIO 3 WALNUT



VARIO 3 BLACK ASH



VARIO 3 TEAK



This modern, contemporary design is made from the highest-quality wood and can fit into both modern and traditional homes. The unique wood grains and selection of colours bring a subtle edge to home décor whilst oozing sophistication.



VARIO 4 ETIMOE



VARIO 4 GREY OAK



VARIO 4 WHITE OAK



VARIO 4 NATURAL OAK



VARIO 4 WALNUT







The Vario 6 is perfect for modern homeowners looking for a unique, intriguing look for their homes. The blend of horizontal and vertical panels results in a mesmerising modern piece of interior design.



VARIO 6 ETIMOE



VARIO 6 GREY OAK



VARIO 6 SATIN WALNUT



VARIO 6 ROSEWOOD



VARIO 6 TEAK



GIO

An elegant design featuring a recessed centre panel, the Gio is perfect for homeowners aiming to create a sophisticated look. The glazed versions allow natural light to flood into rooms that need it, and a consistent style can be achieved throughout the home when paired with solid versions.





UCCIO

Sleek and minimal, the Uccio blends in seamlessly with any décor and makes even the smallest of spaces appear larger. The Uccio features a raised centre panel and is available with optional wider architraves.



UCCIO WHITE OAK



UCCIO GREY OAK



UCCIO NATURAL OAK



UCCIO BLACK ASH



UCCIO ROSEWOOD



WOODS & FINISHES

Our doors are available in almost any timber, or can be painted in any colour. Deuren door sets arrive fully finished so no on-site decorating is required. We also have a range of glazed options to choose from. Here are just a few of our favourites.



We can create your internal door sets in any RAL colour.



We can also match to the Farrow and Ball range of colours.



HANDLES

All of our handles are available with matching privacy locks or bathroom locks.



H192 PRUNUS MATT NICKEL



H411 BLACK SATIN CHROME



H415 SCARLET SATIN STAINLESS STEEL



H416 GARNET SATIN STAINLESS STEEL



H417 INDIGO SATIN CHROME



H419 BORDEAUX SATIN STAINLESS STEEL



H1016 NABUCCO ANTIQUE



H1018 OTELLO CHROME & SATIN CHROME



H1022 ERNANI CHROME & SATIN CHROME



H1022 LOLITA SATIN CHROME



H1034 POLIS SATIN CHROME



H1039 FEDRA CHROME & SATIN CHROME



H1043 ALCINA CHROME & SATIN CHROME



H1045 BESS CHROME



H1049 DIVARA CHROME



H1051 TIESTS SATIN CHROME



H1052 SUPERSOMIC BLACK



H1045 WORDS CHROME



H1056 QUADRA BLACK NICKEL



H1057 RETRO CHROME



H1059 FIDELIO POLISHED BRASS



H4705 RHODAMINE CHROME & SATIN STAINLESS STEEL



H4707 GREY SATIN CHROME



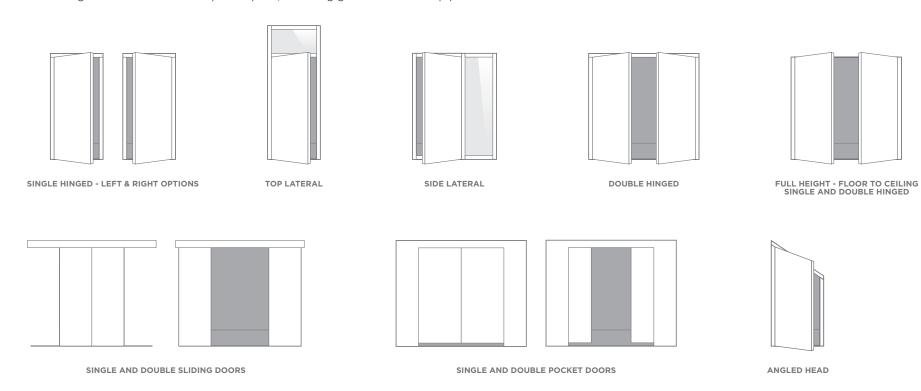
H4730 WHITE SATIN CHROME



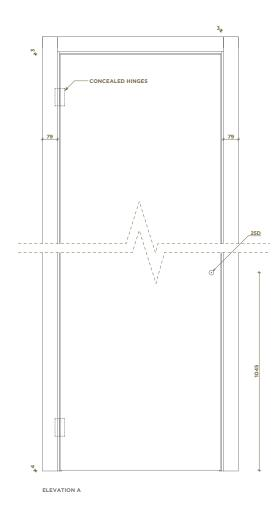
H4742 CORAL CHROME & SATIN STAINLESS STEEL

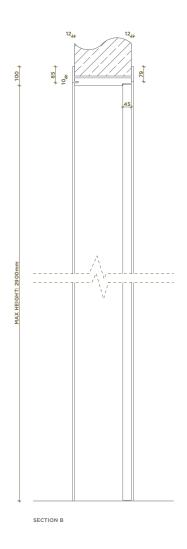
CONFIGURATIONS

Our internal doors come in a number of different configurations to help give you the flexibility you need. Single and double hinged doors are also available in full-height floor to ceiling options, with stunning sliding and pocket doors offering you more space in rooms. Other configurations are available upon request, including glazed side and top panels.

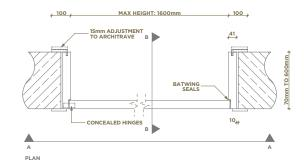


TECHNICAL OVERVIEW









FLOORING

SINGLE LEVEL FLOORING

HARD STANDING



Use when floor finishes on either side of the door are hard surfaces with exact same thicknesses e.g;

- Same timber / tile etc. at either side of door
- Timber (= thickness) & Tile (= thickness)

Installation procedure

- **Step 1** Lay hard floor finishes throughout area.
- **Step 2** Install Deuren doorset to sit directly on top of flooring (no threshold required)

SINGLE LEVEL FLOORING

CARPET UNDERCUT



Use when the same carpet or different carpets of the exact same thickness are to be used on either side of the door.

Installation procedure

- Step 1 Deuren doorset installed
- **Step 2** Carpets fitted on either side of door. The two carpets meet directly under the door when in the closed position.

SPLIT LEVEL FLOORING

MIXED FLOOR FINISH



Use when floor finishes on either side of the door are of differing heights e.g;

- Carpet & Tile
- Carpet & Timber
- Carpet & Carpet (Different thicknesses)

Installation procedure

- **Step 1** Deuren doorset & threshold installed.
- **Step 2** Floor finishes laid to butt up to Deuren threshold at either side.

SINGLE LEVEL FLOORING SINGLE LEVEL FLOORING SPLIT LEVEL FLOORING HARD STANDING CARPET UNDERCUT MIXED FLOOR FINISH DEUREN DOOR (ANY STYLE) DEUREN DOOR (ANY STYLE) DEUREN DOOR (ANY STYLE) ARCHITRAVE EXTENDS DOWN TO FLOOR SLAB ARCHITRAVE EXTENDS DOWN TO FLOOR SLAB ARCHITRAVE __ ARCHITRAVE ARCHITRAVE ___ ARCHITRAVE . THRESHOLD - FULL WIDTH OF DOOR OPENING FRAME EXTENDS DOWN TO FLOOR SLAB THRESHOLD - 5mm ABOVE FLOOR FINISH 2 CARPET 2 (SAME AS CARPET 1 OR DIFFERENT CARPET OF SAME THICKNESS) HARD FLOOR FINISH 2 (SAME AS FLOOR FINISH 1 OR PRODUCT OF SAME THICKNESS) FLOOR FINISH 1 (e.g. CARPET 15mm) FLOOR FINISH 2 (e.g. TILE 25mm) HARD FLOOR FINISH 1 -CARPET 1 -FLOOR SLAB e.g. CONCRETE FLOOR SLAB e.g. CONCRETE FLOOR SLAB e.g. CONCRETE e.g. CARPET 15mm THRESHOLD e.g. TILE 25mm e.g. TILE (=) e.g. TILE (=) e.g. CARPET (=) e.g. CARPET (=)

TECH SPEC

	Hinged		Hinged FD30		Pocket		Pocket FD30		
	Single	Double	Single	Double	Single	Double	Single	Double	External sliding
Max width	1600	2400	1600	2400	3000	6000	1650	3000	3000
Max height	2900	2900	2900	2500	3500	3500	2850	2500	3500
Max wall thickness	600	600	600	600					
Construction	Solid timber								
Panel thickness	45/55	45/55	45/56	45/57	45	45	45	45	45
Acoustic rating*	40dB		40dB						
Frame seal	LAS 1010	LAS 1010	LAS 1010	LAS 1010					
Latch type	Magnetic	Magnetic	Magnetic	Magnetic					
Locking available	Υ	Y	Υ	Υ	Υ	Υ	Y	Υ	

^{*}Available as an option

DEURENUNIT H, WHEATLEY PARK, WOODBOTTOM, MIRFIELD, WF14 8HE T +44 (0) 800 138 6688 INFO@DEUREN.CO.UK